KHARKOV NATIONAL UNIVERSITY OF RADIOELECTRONICS

Proceedings of IEEE East-West Design & Test Symposium (EWDTS'2013)

Copyright © 2013 by the Institute of Electrical and Electronics Engineers, Inc.



Technically Co-Sponsored by



tttc



Rostov-on-Don, Russia, September 27 – 30, 2013

IEEE EAST-WEST DESIGN AND TEST SYMPOSIUM 2013 COMMITTEE

General Chairs

Program Committee

Steering Committee

V. Hahanov – Ukraine Y. Zorian – USA

General Vice-Chairs

- R. Ubar Estonia
- P. Prinetto Italy

Program Chairs

- S. Shoukourian Armenia
- D. Speranskiy Russia

Program Vice-Chairs

- Z. Navabi Iran
- M. Renovell France

Publicity Chair's

- G. Markosyan Armenia
- S. Mosin Russia

Public Relation Chair

V. Djigan – Russia

J. Abraham – USA M. Adamski – Poland A.E.Mohamed Mohamed – Egypt A . Barkalov – Poland R. Bazylevych – Ukraine A. Chaterjee – USA V. Djigan – Russia A. Drozd – Ukraine E. Evdokimov – Ukraine E. Gramatova – Slovakia A. Ivanov – Canada M. Karavay – Russia V. Kharchenko – Ukraine K. Kuchukjan – Armenia W. Kuzmicz – Poland A. Matrosova – Russia V. Melikyan – Armenia L. Miklea – Romania O. Novak - Czech Republic Z. Peng – Sweden A. Petrenko – Ukraine J. Raik – Estonia A. Romankevich – Ukraine A. Ryjov – Russia R. Seinauskas – Lithuania S. Sharshunov – Russia A. Singh – USA J. Skobtsov – Ukraine V. Tverdokhlebov – Russia V. Vardanian – Armenia

V. Yarmolik – Byelorussia

EWDTS 2013 CONTACT INFORMATION

Prof. Vladimir Hahanov Design Automation Department Kharkov National University of Radio Electronics, 14 Lenin ave, Kharkov, 61166, Ukraine.

Tel.: +380 (57)-702-13-26 E-mail: hahanov@kture.kharkov.ua Web: www.ewdtest.com/conf/

- V. Hahanov Ukraine
- R. Ubar Estonia
- Y. Zorian USA

Organizing Committee

- S. Chumachenko Ukraine
- M. Karyakin Russia
- S. Krutchinskiy Russia
- E. Litvinova Ukraine
- N. Prokopenko Russia
- B. Steinberg Russia

11th IEEE EAST-WEST DESIGN & TEST SYMPOSIUM (EWDTS 2013) Rostov-on-Don, Russia, September 27-30, 2013

The main target of the **East-West Design & Test Symposium** (EWDTS) is to exchange experiences between the scientists and technologies of the Eastern and Western Europe, as well as North America and other parts of the world, in the field of design, design automation and test of electronic systems. The symposium aims at attracting scientists especially from countries around the Black Sea, the Baltic states and Central Asia. We cordially invite you to participate and submit your contribution(s) to EWDTS'13 which covers (but is not limited to) the following topics:

- Analog, Mixed-Signal and RF Test
- Analysis and Optimization
- ATPG and High-Level TPG
- Built-In Self Test
- Debug and Diagnosis
- Defect/Fault Tolerance and Reliability
- Design for Testability
- Design Verification and Validation
- EDA Tools for Design and Test
- Embedded Software Performance
- Failure Analysis, Defect and Fault
- FPGA Test
- HDL in test and test languages
- High-level Synthesis
- High-Performance Networks and Systems on a Chip
- Low-power Design
- Memory and Processor Test
- Modeling & Fault Simulation
- Network-on-Chip Design & Test
- Modeling and Synthesis of Embedded Systems
- Object-Oriented System Specification and Design
- On-Line Test
- Power Issues in Testing
- Real Time Embedded Systems

- Reliability of Digital Systems
- Scan-Based Techniques
- Self-Repair and Reconfigurable Architectures
- Signal and Information Processing in Radio and Communication Engineering
- System Level Modeling, Simulation & Test Generation
- Using UML for Embedded System Specification

CAD Session:

- CAD and EDA Tools, Methods and Algorithms
- Design and Process Engineering
- Logic, Schematic and System Synthesis
- Place and Route
- Thermal, Timing and Electrostatic Analysis of SoCs and Systems on Board
- Wireless Systems Synthesis
- Digital Satellite Television

The Symposium will take place in Rostov-on-Don, Russia, one of the biggest scientific and industrial center. Venue of EWDTS 2013 is Don State Technical University – the biggest dynamically developing centre of science, education and culture.

The symposium is organized by Kharkov National University of Radio Electronics and Science Academy of Applied Radio Electronics http://anpre.org.ua/ in cooperation with Don State Technical University and Tallinn University of Technology. It is technically co-sponsored by the IEEE Computer Society Test Technology Technical Council (TTTC) and financially supported by Aldec, Synopsys, DataArt Lab, Tallinn Technical University, Aldec Inc.



CONTENTS

Impact of Process Variations on Read Failures in SRAMs Harutyunyan G., Shoukourian S., Vardanian V., Zorian Y.	15
Noise Effect Estimation and Reduction in High-Speed Voltage Controlled Oscillators Vazgen Melikyan, Abraham Balabanyan, Armen Durgaryan	19
A Probabilistic Approach for Counterexample Generation to Aid Design Debugging Payman Behnam, Hossein Sabaghian-Bidgoli, Bijan Alizadeh, Kamyar Mohajerani, Zainalabedin Navabi	23
Hybrid History-Based Test Overlapping to Reduce Test Application Time Vahid Janfaza, Payman Behnam, Mohammadreza Najafi, Bahjat Forouzandeh	28
A Mathematical Model for Estimating Acceptable Ratio of Test Patterns Vahid Janfaza, Paniz Foroutan, M. H. Haghbayan, Zain Navabi	32
Session based Core Test Scheduling for Minimizing the Testing Time of 3D SOC Surajit Roy, Payel Ghosh, Hafizur Rahaman, Chandan Giri	36
Functional Fault Model Definition for Bus Testing Elmira Karimi, Mohamad Hashem Haghbayan, Adele Maleki, Mahmoud Tabandeh	40
Evolution of von Neumann's Paradigm: Dependable and Green Computing Kharchenko V., Gorbenko A.	46
Quantum Technology for Analysis and Testing Computing Systems Wajeb Gharibi, Hahanov V.I., Anders Carlsson, Hahanova I.V., Filippenko I.V.	52
Diversity Assessment of Multi-Version NPP I&C Systems: NUREG7007 and CLB-BASED Techniques Kharchenko V., Duzhyi V., Sklyar V., Volkoviy A.) 57
Features of Design, Implementation, and Characterization of On-Chip Antennas for Microwave Frequencies Aleksandr Timoshenko, Ksenia Lomovskaya, Mikhail Suslov	62
Design and Optimization of a Planar UWB Antenna Eng Gee Lim, Zhao Wang, Gerry Juans, Ka Lok Man, Nan Zhang, Vladimir Hahanov, Eugenia Litvinova, Svetlana Chumachenko, Mishchenko Alexander, Dementiev Sergey	67
Cloud Traffic Control System Hahanov V.I., Guz O.A., Ziarmand A.N., Ngene Christopher Umerah, Arefjev A.	72
Cloud Infrastructure for Car Service Litvinova E.I., Englesy I.P., Miz V.A., Shcherbin D.	77

Quantum Computing Approach for Shortest Route Finding Volodymyr Hahanov, Volodymyr Miz	85
Quantum Modeling and Repairing Digital Systems Baghdadi Ammar Awni Abbas, Hahanov V.I., Palanichamy Manikandan, Litvinova E.I., Dementiev S.	88
Quantum Models for Description of Digital Systems Hahanov V.I., Hahanova I.V., Litvinova E.I., Priymak A., Elena Fomina, Maksimov M., Tiecoura Yves, Malek Jehad Mohammad Jararweh	94
A Concept of Computing Based on Resources Development Analysis Drozd J., Drozd A., Zashcholkin K., Antonyuk V., Kuznetsov N., Kalinichenko V.	102
Blind Least Mean Square Criterion Algorithms for Communication Adaptive Arrays Victor I. Djigan	108
Estimation of structural complexity of IIR digital filters Vladislav A. Lesnikov, Alexander V. Chastikov, Tatiana V. Naumovich	113
ASICPlacementAnalyzer: Software Tool for Data Analysis and Visualization of ASIC Placement Victor M. Kureichik, Maria V. Lisyak	118
Robust Watermarking System for Audio Identification Aleksandr V. Shishkin	122
Adaptive Artificial Boundary Conditions for Schrödinger Equation Taking into Account the First Order Dispersion of Laser Pulse and Diffraction of Laser Beam Vyacheslav A. Trofimov, Anton D. Denisov	125
Research of Methods to Create Informational Composition With the View of CAD of Intellectual Training Devices Knowledge-Based Signals of Cerebral Cortex Lavlinskiy V.V., Bibikov D.V., Burov R.B., Tabakov Y.G., Zolnikov K.V., Achkasov V.N.	129
Development of Upgraded Version of Finite Element Package ACELAN Arcady Soloviev, Pavel Oganesyan, Darya Krivorotova	123
Statistical Characteristics of Envelope Outliers Duration of non-Gaussian Information Processes Artyushenko V. M., Volovach V. I.	137
Optimizing Test Time for Core-Based 3-D Integrated Circuits by a Technique of Bi-partitioning Manjari Pradhan, Chandan Giriy, Hafizur Rahamany, Debesh K. Das	141
Basic Concept of Linear Synthesis of Multi-Valued Digital Structures in Linear Spaces Chernov N.I., Yugai V.Ya., Prokopenko N.N., Butyrlagin N.V.	146

Boundary Problem for Nonlinear Elliptic Equations on Video Card Hasmik A. Osipyan	150
The High-Frequency Correction Circuit for Resistive Voltage Dividers with Capacitive Loa Prokopenko N.N., Budyakov P.S., Butyrlagin N.V.	ad 154
Simulation Features of Diffusion Doping Process by Means of Software Package of Synopsys Company Lagunovich N.L., Borzdov V.M., Turtsevich A.S.	158
Synthesis Circuit Correction for Speed Sensors of Physical Quantities and Current-Voltage Converters with Parasitic Capacitance Prokopenko N.N., Gaiduk A.R., Budyakov P.S., Butyrlagin N.V.	161
Microwave Selective RC Amplifiers with Control Parameters Prokopenko N.N., Krutchinsky S.G., Budyakov P.S.	165
Using Java Optimized Processor as an Intellectual Property core beside a RISC Processor in FPGA Mohammad Erfan Khazaee, Shima Hoseinzadeh	169
The automated testing system for optimizing and parallelizing program transformations Alymova E., Golozubov A., Morylev R., Pitinov A., Steinberg R.	175
Methodology to Design-For-Testability Automation for Mixed-Signal Integrated Circuits Sergey Mosin	178
Static Analysis of HDL Descriptions: Extracting Models for Verification Alexander Kamkin, Sergey Smolov, Igor Melnichenko	184
Fault-Injection Testing: FIT-Ability, Optimal Procedure and Tool for FPGA-Based Systems SIL Certification Kharchenko V., Sklyar V., Odarushchenko O., Ivasuyk A.	188
Query Optimization Based on Time Scheduling Approach Wajeb Gharibi, Ayman Mousa	193
Analysis of Error-Detection Possibilities of CED Circuits Based on Hamming and Berger Codes Valery Sapozhnikov, Vladimir Sapozhnikov, Dmitry Efanov, Anton Blyudov	200
Low-Power Design of Combinational CMOS Networks Dmitry Cheremisinov, Liudmila Cheremisinova	208
IGBT on SOI. Technology and Construction Investigation Ivan Lovshenko, Vladislav Nelayev, Sergey Shvedov, Vitaly Solodukha, Arkady Turtsevich	212
Generating Pipeline Integrated Circuits Using C2HDL Converter Denis Dubrov, Alexander Roshal	216

Data-Flow Multiprocessor with Deterministic Architecture Novatsky A. A., Glushko Je. V., Chemeris A.A., Pugachov O.S.	220
An Approach to Estimate the Error of Oscillator Time-Domain Analysis Vadim N. Biryukov, Alexandr M. Pilipenko	223
Sampling Theorem Applied to Data Interpolation Problem Gamlet S. Khanyan	227
A Few Test Generation Algorithms for web Applications from Imitational Model Anahit Asatryan	231
Design Automation Tool to Generate EDIF and VHDL Descriptions of Circuit by Extraction of FPGA Configuration Cheremisinov D.I.	235
Object-Oriented Approach to Software Implementation of Virtual Laboratory Workshop Gubsky D.S., Zemlyakov V.V., Mamay I.V., Sinyavsky G.P.	239
Schematic Design of HF and UHF Op-Amp for SiGe Technology Sergei G. Krutchinsky, Evgeniy A. Zhebrun, Victor A. Svizev	243
Improvement of Common-Mode Rejection Ratio in Symmetrical Differential Stages with Dynamic Load Sergei G. Krutchinsky, G.A. Svizev, Alexey E. Titov	247
Adaptation of the FPGA to Logic Failures Tyurin S.F., Grekov A.V., Gromov O.A.	251
Testable Combinational Circuit Design Based on Free ZDD-implementation of Irredundant SOP of Boolean Function Ostanin S.	257
On the Problem of Selection of Code with Summation for Combinational Circuit Test Organization	
Dmitry Efanov, Valery Sapozhnikov, Vladimir Sapozhnikov, Anton Blyudov	261
A 6-bit CMOS Inverter Based Pseudo-Flash ADC with Low Power Consumption Morozov D.V., Pilipko M.M., Piatak I.M.	267
Method of free C++ code migration between SoC level tests and stand-alone IP-Core UVM environments Fedor Putrya	271
A List Decoding Algorithm for Practical Reed-Solomon codes Sergey Egorov	275
On Stability of Optimization Process for Analog Circuits Markina T., Zemliak A.	279

Analysis of Converters with Heterogeneous Three-Pole Chain Structure Zhanna Sukhinets, Artur Gulin	283
The Modeling of Electromagnetic Fields Intensity in Urban Development Condition Anishin M.M., Zargano G. F., Zemlyakov V.V., Hondu A.A.	287
Estimation of Radio Wave Frequency Shift and Phase Incursion on the Basis of FPGA in the Retransmission Meter Vdovychenko I.I., Velychko D.A.	291
Delay Testable Sequential Circuit Designs Matrosova A., Mitrofanov E., Singh V.	293
Supervision in Airborne Systems with Antenna Array Klochko V.K., Nguyen Tr.T.	297
Self-timed Functionally Complete Tolerant Element with Different Supply Voltage Kamenskih A.N., Tyurin S.F.	300
SPICE Model Parameters Extraction Taking into Account the Lonizing Radiation Effects Konstantin Petrosyants, Maxim Kozhukhov	304
Analysis and Simulation of Temperature-Current Rise in Modern PCB Traces Petrosyants K.O., Kortunov A.V., Kharitonov I. A., Popov A.A., Gomanilova N.B., Rjabov N.N.	308
Coupled TCAD-SPICE Simulation of Parasitic BJT Effect on SOI CMOS SRAM SEU Petrosyants K.O., Kharitonov I.A., Popov D.A.	312
Digital Converter of Frequency Deviation Based on Three Frequency Generator Shakurskiy M.V., Shakurskiy V.K., Ivanov V.V.	316
Comparative Analysis of Coding Effectiveness in Telecommunication Systems with ARQ Anfalov K. V., Volovach V. I.	320
Multiagent Bionic Algorithm for Optimization of Circuitry Solutions Andrey Bereza, Andrey Storogenko, Luis Blanco	324
Nonlinear Filtering of Pseudonoise Signals Using High-Order Markov Chain Model Dmitriy Prozorov, Anton Chistyakov	328
Representation of Solutions in Genetic Placement Algorithms Zaporozhets D.U., Zaruba D.V., Kureichik V.V.	332
Digital Adaptive System of Linearization Power Amplifier Natalya V. Gudkova, Vladimir M. Chuykov, Ksenya V. Besklubova	336
A Parallel Shrinking Algorithm for Connected Component Labeling of Text Image Sergey S. Zavalishin, Yury S. Bekhtin	340

Automated Measurement of Digital Video Cameras Exposure Time Budilov V.N., Volovach V.I., Shakurskiy M.V., Eliseeva S.V.	344
Hybrid Pareto-Evolutionary Algorithm for Solving Mathematical Models of High Dimensional Electronic Circuits (HPEA) Vadim Beglyarov, Andrey Bereza, Luis Blanco	348
Finite State Machine Synthesis for Evolutionary Hardware Andrey Bereza, Maksim Lyashov, Luis Blanco	352
Increasing Efficiency of Information Transmission with Interference Influence by the Use of Multi-parameter Adaptation Nechaev Y.B., Kashenko G.A., Plaksenko O.A.	356
Analysis of Ferromagnetic Structures Fast-Acting Under the Influence of External Magnetic Fields of Various Intensity Alexander Shein, Gennady Sinyavsky, Larissa Cherkesova, George Shalamov	360
Modeling Using Multivariate Hybrid Regression Analysis Method Danilov A. A., Ordinartseva N. P.	365
Analog Input Section of the Ultrafast ADCs Prokopenko N.N., Serebryakov A.I., Butyrlagin N.V., Pakhomov I.V.	368
A Recursive Least Squares Solution to AOA Based Passive Source Localization Hejazi F., Azimi K., Nayebi M.M.	371
Identification Discrete Fractional Order Linear Dynamic Systems with Errors-in-Variables Ivanov D.V.	374
Self-Calibration Method for Capacitor Mismatch Elimination Vazgen Melikyan, Harutyun Stepanyan, Ani Aleksanyan, Ani Harutyunyan, Armen Durgaryan	378
Whitespace Calculation in 3D IC Ara Gevorgyan	382
Low-Voltage Compatible Linear Voltage Ramp Generator for Zero-Crossing-Based Integrators	
Melikyan Vazgen Sh., Dingchyan Hayk H., Sahakyan Arthur S., Vardan Grigoryants P., Safaryan Karo H.	386
High Accuracy Equalization Method for Receiver Active Equalizer Melikyan Vazgen Sh., Sahakyan Arthur S., Safaryan Karo H., Dingchyan Hayk H.	390
Implementation of Parallel Dataflow Computational Model on Cluster Supercomputers Levchenko N.N., Okunev A.S., Klimov Ark.V., Zmejev D.N.	394

Semiconductor Electronic Parts Testing Efficiency Martynov Oleg, Ogurtsov Alexander, Sashov Alexander	397
An Approach to Accelerated Life Tests of Electronic Components Koulibaba Andrey, Krasnov Mikhail, Prischepova Svetlana	401
Next Generation Visual Programming Technology Velbitskiy I.V.	404
Efficient Calculation of Cyclic Convolution by Means of Fast Fourier Transform in a Finite Field Amerbaev V.M., Solovyev R. A., Stempkovskiy A.L., Telpukhov D.V.	411
High-level Test Program Generation Strategies for Processors Shima Hoseinzadeh, Mohammad Hashem Haghbayan	415
Fault Tolerance of the Distributed Structure of Object Controllers for Automation of Transport Sergey Rodzin, Lada Rodzina	419
Effective planning of calculations on the PDCS "Buran" Architecture Levchenko N.N., Okunev A.S., Zmejev D.N., Klimov A.V.	423
Ways to Ensure the Stability of Circuits to Single Events in the Design of Radiation-Resistant Circuits Smerek V.A., Utkin D.M., ZoInikov V.K.	426
Smart Road Infrastructure Artur Ziarmand	430
Testing of Transport System Management Strategy Sergey Lupin, Than Shein, Kyaw Kyaw Lin, Anastasia Davydova	435
The Bioinspired Algorithm of Electronic Computing Equipment (ECE) Schemes Elements Placement Kureichik V.V., Kureichik VI.VI.	439
The Hardware Architecture and Device for Accurate Time Signal Processing Jiřr´ı Dost´al, Vladim´ır Smotlacha	443
Management Methods of Computational Processes in the PDCS "Buran" Levchenko N.N., Okunev A.S., Zmejev D.N., Klimov A.V.	446
Service-Oriented Computing (SOC) in a Cloud Computing Environment Petrenko A.I.	449
The Methodology of Two-Stage Masking Images in Information and Telecommunications Systems Barannik V. V., Vlasov A. V., Shiryaev A. V.	453

Perforated with Technology of Description Massives Differential Representation in the Delivery Compressed Images Systems Kulitsa O.S., Lekakh A.A., Akimov R.I.	457
Method of Coding Bitmap Transformant to Improve Image Compression while Maintaining a Predetermined Quality Image to be Transmitted in Infocommunication Real Time Systems	461
Krasnorutskyi A.A., Hahanova A.V., Demedetskiy A.O. Method Structure Coding of Aperture Elements for Image in Infocommunication Systems	
Barannik V.V., Dodukh A.N., Krivonos V.N. Domain-Driven Design the Database Structure in Terms of Metamodel of Object System	465
Pavel P. Oleynik An Approach to the Fuzzy Logic Modeling of Digital Devices	469
Dmitriy Speranskiy Reconfiguration of FPGAs Using Genetic Algorithms	473
Gorodilov A. Yu., Tyurin S. F.	477
Algorithm for Automated Custom Network-on-Chip Topologies Design Bykov S. O.	481
Choice of Variants of Radio-Frequency Identification Systems on Set of Quality Parameters Bagdasaryan A.S., Kashenko A.G., Kashenko G.A., Semenov R.V.	484
Green logic FPGA Tyurin Sergey, Kharchenko Vyacheslav, Prokhorov Andrey	489
Restoration missing values of discrete signal during the calibration ADC with build-in interpolation Koroleva Ksenia, Gritsutenko Stanislav	492
Keynotes Speeches and Invited Reports	496
AUTHORS INDEX	501

Smart Road Infrastructure

Artur Ziarmand PhD-student, KNURE E-mail: artziarmand@gmail.com

Abstract

The idea of creating such a project was the fact that in Ukraine, as well as in many other countries the existing traffic control system does not correspond to the growth rate of the number of vehicles and pedestrians. As a whole lags behind the management of road traffic from the growing number of cars and the changing needs of the people.

The basis of the work included a detailed analysis of the situation, a description of the problems of this area, the identification by means of various algorithms of possible solutions, a theoretical synthesis of similar projects, as well as the introduction of concepts of devices and methodologies to improve and represent radically new way of controlling traffic.

The use of modern IT-technologies, software and hardware to improve and build a new road infrastructure is put as a priority task of the project. This is due to the scientific interests of the project's developers at Kharkiv National University of Radio Electronics, where first notes and discussions on research topic were written.

1. Introduction

1.1 The relevance of research

Currently there are more than 150 projects on automation of traffic. The main disadvantage of them is that these projects are fragmented. There are separate versions of realizations with disabilities. There is no system that combines several technologies and is able to solve multiple global challenges. The new idea behind this project is not only able to solve above existing problems in the traffic control system, but also provides a unique opportunity for all road users, opening the prospect of the development of software and hardware systems for infrastructure development of mega cities. Interest is the use of a radically new way to manage and introduction innovations in the traffic control process. The implementation of a solution to the problem of high demand, as there is an urgent need to change the system of monitoring and traffic control, and there is a growing demand for IT-technologies in built-in car devices. The uniqueness of the project is a combination of modern IT-technology, mathematical models and hardware technology tools into a single integrated system.

1.2 Research goal

The priority goal at stage of creation the system is searching for a close to ideal way to redirect traffic to optimize the capacity of modern roads. A key aspect is building the infrastructure of intelligent interaction of all the nodes of «Smart Roads» system. Primarily system developers' aspirations are aimed at traffic congestion improving, road safety improving and the provision of additional services to facilitate and enhance the usability of the car. The incentive is put as an opportunity to save on fuel costs in the implementation of the system, saving on resources for maintenance of vehicles, reducing idle time in traffic jams and increasing the speed of goods delivery and the speed of emergency services provision.

1.3 Research target

To determine the range of problems and finding competitive implementations on the problems of research we should to make an analytical review of existing models of transport monitoring in different countries. It should be analyze the methods and technologies based on literature / internet sources to identify the advantages and disadvantages in different systems. Search and compare the practical applications of IT-technologies in the field of traffic management will help to define the task of the project. Formulating the requirements that are necessary to achieve that goal, and, based on the theoretical algorithms, we can develop a scheme of the system and start the software implementation. Bringing to the prototype stage will mean the successful implementation of the planned tasks.

2. Infrastructure components

For a description of the tasks realization it is necessary to determine components of the system and its structure, and the necessary tools for implementation. The proposed project consists of a system of interaction between the vehicle on-board unit, traffic control points ("smart lights") and cloud service in Internet.

2.1 The model of the system

Globally «Smart Roads» system can be represented as follows. It consists of several key elements.

- All cars passing in the territory of the system (state, city, and region) have certain tag, which is an electronic passport of the vehicle.
- For areas of the road, where the traffic lights and electronic signs with arrows, it is proposed to implement with additional equipment within the complex "Smart lights", which includes sensors that scan in real time marks of passing vehicles, as well as an antenna for multi-channel data transfer to the cloud service.
- Central data collection and processing server received the data from a cloud service, and by analyzing the information, provides it online to the map system in Internet, as well as support feedback with "Smart lights" traffic control system. There will be a large number of such servers; they will form an array of distributed data processing system. Thus, it is assumed that the computational load is evenly distributed between the servers.

2.2 Innovations

1. Smart traffic lights switched depending on the traffic, but not in terms of timings as in the existing road traffic systems.

2. Maps for devices work in real time and displayed online situation.

3. Using multi-channel data transfer.

Let us consider in details each of the technologies.

2.3 «Smart light» solution

The primary regulator of traffic in the current system of Ukraine is the control by traffic signals, signs and road marking in accordance with road traffic rules.

If we exclude the static form of control, the traffic light is the only regulator of the flow of cars and pedestrians, which is able to change dynamically the readings of light devices. However, this method has some serious problems and is becoming outdated.

It is found that the traffic intensity of the vehicles may vary depending on the time of day, period of year, different sections of the road, holidays or weekends, changing road conditions, weather conditions, having an accident on the road sections, the difference is even according to the city (the capital region, the border town, the resort).

The classical scheme of traditional traffic light can be described as follows: there is a light device with a microcontroller that has a hard-coded logic of switching states of light indicators. There are different configurations of traffic lights. Sometimes they work in manual mode, and also there may have additional indicators, sections, but the overall sense is similar.

Usually, the mathematical scheme of traditional traffic light based on switching states in a predetermined time interval. But is it always good to have a constant "timings" in the system? It is a philosophical question.

We live in an era of dynamic world where changes on the stock exchange in one country may cause a sharp jump in the exchange rate in another country, and even a sequence of financial or human manipulations in a third country. Successful and proper execution of the project by architect will help to implement it faster and make more profit. "Bugs" in the programmer's code causes failures in project release time because of needs to debug and also causes the delay in getting the product to market. Just one mistake of «MacDrive» manager in McDonald's is able to create a query of 5 cars and make difficult the movement at the parking.

The obvious one is the transition from the constant control to a more rational and sustainable dynamic solution in the management of the traffic flow.

2.4 Efficiency justification

The advantages of using a system of "Smart light" clearly demonstrate the examples in real life.

In such a big city like Moscow there are a lot of crossroads, where the time of the green light less than 12 seconds. Ordinary people, especially older people and children, do not have enough time to cross the road in such a short time. At the same time, in the city like London, drivers complain about excessively large time interval of red light in areas where priority for pedestrians is bigger than it requires. In the cities of Italy, France, Greece, where historically the streets are narrow and intricate it needs to apply the opposite

method of traffic management, than in the U.S., where streets are often at 90 degrees angles to each other. In Ukraine, including Kharkov and Kiev, for example, there are no any underground parking, so cars, left on the roadside, especially during the daytime, reduce the effective place of the roadway, complicating the traffic in cities, which is already aggravated by unsustainable and poorly coordinated traffic lights work.

Almost everywhere the width of the roadway, the total length of the crosswalk with street islands, the presence of hospitals or schools nearby, underpasses and bridges and a lot of other factors are not taken into account.

Thinking about the situation pushes to changes, the result of which is increasing need of using different ways of traffic lights switching. Scientific and technical progress of the 21st century is already able to resolve some of problems.

The "Smart light" solution in conjunction with systems of the infrastructure of «Smart Roads», will provide a lot of things, including the following:

- improving pedestrian safety by more correct functioning of traffic lights (getting rid of the problem of people's road transition at a red light, reducing casualties);

- improving the drivers' comfort by intelligently designed centralized control of traffic lights and reducing the idle time of cars;

- improving the efficiency of the mathematical apparatus of the traffic light's microcontroller (using a variable logic of lights switching);

 heuristic analysis of congestion applying and redistribution of car flows to reduce traffic jams in cities;

increasing the capacity of vehicles by using intelligent control within «Smart Roads»;

- permanent traffic monitoring to provide actual information to the map service and to users of mobile devices and also to display online road traffic situation through the cloud service system.

2.5 RFID Tag scanning

Equipment cars or other vehicles (buses, trucks) with RFID tags will allow defining them as moving objects at traffic control points, to monitor the capacity of the road.

Such a solution of detecting vehicles can provide a connection with "Smart light" as quickly as possible in comparison with other methods, and is the cheapest to implement product for car owners. In examples below you can see the use of these radio-tags in the systems of gates control and in the parking lots.

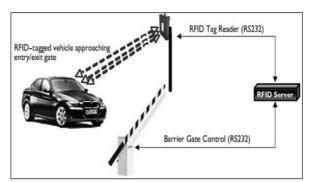


Figure 1. ID tags in front of barrier

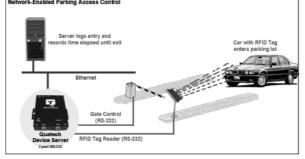


Figure 2. RFID at parking lot

2.6 «Multi-Link» system

Providing the communication and transfer of data from the point of traffic control to cloud service «Smart Roads Cloud» - this is a priority task in the building of intelligent and fully automated system «Smart Roads».

The developed system «Multi-Link» is based on three supporting factors such as:

- 1. Speed
- 2. Stability
- 3. Cost

One of the main criterion in urban environments - is the speed of information exchange. Another important factor, especially on routes outside the city, is stability and reliability of the link. The final cost of using the system should be as low as possible. The combination of these three criteria – is the purpose of the system «Multi-Link».

Let's analyze "stability" aspect. What could be more reliable than a Swiss bank? Only the system of communication used at ATMs in Switzerland. The author offers don't waste time for reinventing the wheel, but modify and introduce such a scheme due to the complex «Smart Roads».

There are 3 channels in the scheme, such as:

- Wired (as more reliable)
- Wi-Fi / WiMAX (as the fastest)
- Mobile Cellular (for availability in the coverage area)

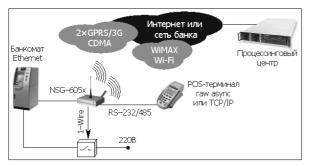


Figure 3. Using multi-channel link in ATM

As a result, by programming the system to choose the optimum channel it could be done a permanent line of communication almost anywhere.

Let's input some of definitions, which describe the functionality of the "Smart Roads".

Criterion of system efficiency (CSE).

CSE – is the ratio of the number of routes with optimal congestion and all routes in the specified interval of the road. In ideal case CSE is close to 1 or 100%.

$$C_{SE} = \frac{Q(R_{optimal})}{Q(R_{all})}$$
(1)

Optimal route (R optimal) – this is the route that does not have cars, or load does not exceed the specified limit (< 50 %).

Critical route (R critical) – this is the route that have full load of cars (100 %), or load more than the specified limit (> 50 %).

(Rall) – the total number of routes in the interval of the road.

Availability of alternative ways to travel from point "A" to point «B» shows that the specified interval of the road has more than one optimal route (R optimal), and it increases CSE.

The capacity of the route (CR) – is the quantity of cars, which are passing through traffic control point per time unit.

$$C_{R} = \frac{Q(A)}{T}$$
(2)

 $\{A - automobile, T - time unit\}.$

This parameter is closely related with R optimal and uses for car flows balancing, which needs for reducing the load of roads. Bigger road capacity is better.

Data transfer speed is critical parameter, that's why the system consists of 3 different channels, but not of one.

This gives an advantage in stability and covers almost all of possible communication errors.

V_{ch1} – wireless channel

V_{ch2}-CDMA/GPRS/3G channel

V_{ch3} – Ethernet channel

An example below shows a failure of one of the channel link.

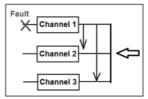


Figure 4. Channel switching in error case

Connection stability parameter depends on availability of free data transmission channels and the maximum supported data rate.

"Smart Roads" system load is defined as the ratio between the servers that perform the monitoring, transmission and data processing procedures and the total number of servers running on the system at the current time.

To balance the workload of servers, all the information tasks are redistributed between the nodes of the system, thus achieving a better efficiency of using software and hardware resources.

3 Innovations

3.1 Advantages of the system

1. Standards compliance

Traffic management in the new scheme does not violate the existing road rules, and harmoniously fit into the speed limits and other control criteria in compliance with all standards described by the legislative framework of the country.

«Smart Roads» system improves and complements the existing system by more convenient services with modern functionality.

2. Easy to implement

The infrastructure for the system will use existing traffic control points, which means that the infrastructure is halfway ready (electric power supply as well). We can also use stationary points of the video fixation using radars like "Harpoon" and "Vityaz", which is already installed on the public roads in Ukraine. It needs only to add the new compact equipment for data transfer and connect it to the network. Server side development is possible in every police patrol service point and in the cloud service.

3. Benefits for users

The system is based on the principles of service availability. The price and installation cost of RFID

tags will be low. Sales and support functions will be done by inspection services or third-party company.

Providing a map service to users of mobile systems, as well as owners of car navigators is carried out on a competitive fee basis or by monthly subscription.

The opportunities of reducing the time in traffic jams, as well as timely arrival of the taxi workers will be accepted positively. There are also feedbacks gathering in Internet.

4. Motivation for government agencies

First of all it is the modernization of the system and brings it to the international standards level.

It is recommended to create the agency for centralized maintenance of «Smart Roads». Optimization of workload of the traffic police services will improve monitoring efficiency.

Attracting profit by using the new features described above (monetization of map service, ease of payment for parking lots and toll roads) is also good motivation.

5. System safety

A key argument "against" in applying photo-video vehicle identification was that potential users do not wish to be identified.

Many people are worried about the information of their cars that may be transferred or used for other purposes. There is also possibility of hacker attacks on the identifiers database and stolen cars database.

The use of RFID tags in proposed «Smart Roads» system eliminates problems about privacy and will not violate any law of the country regarding to the invasion of private life of a person.

3.2 Future research

Upon successful implementation the «Smart Roads» project it is also planned to deploy a system of interaction with the emergency services to provide quicker detection and localization of road accidents, to provide fast assistance for victims in cases of emergencies.

In order to improve traffic control devices it is proposed an innovative device, such as the monitor with an interactive interface.

There is ability of creating infrastructure to scale, depending on the changing cities conditions and the numbers of vehicles, and also ability to the territorial extension and addition of new "nodes" of cloud system.

4 References

[1] Bondarenko M.F., Hahanov V.I., Chumachenko S.V., Litvinova Y.I. Green Wave Traffic. 2013. C. 33.

[2] Pandit A.A., Talreja J., Mundra A.K. RFID Tracking System for Vehicles (RTSV) // First International Conference on Computational Intelligence, Communication Systems and Networks.– 2009.– P.160-165.

[3] Dudnikov S., Boyenko I. Wireless transport identification, based on RFID // Components and technologies №1.- 2007.- http://www.kite.ru/assets/files/pdf/2007_01_140.pdf

[4] Fritz Esker. RFID in Vehicles // NetWorld Alliance LLC. – 2012.– http://www.KioskMarketplace.com.

[5] Lawrence Y. Deng, Nick C. Tang, Dong-liang Lee, Chin Thin Wang and Ming Chih Lu Department of CSIE, IM, HEC, EE St. John's & Mary's Institute of Technology Department of CSIE, Tamkang University, Taipei, Taiwan. Vision Based Adaptive Traffic Signal Control System development // Proceedings of the 19th International Conference on Advanced Information Networking and Applications (AINA'05).– 2005.

[6] Hong-Jiao Ma, Yong-Hui Hu, Hai-Bo Yuan, Wei Guo. Design and Analysis of Embedded GPS/DR Vehicle Integrated Navigation System // The 2008 International Conference on Embedded Software and Systems Symposia.– 2008.

[7] Takahiro Miyamoto, Michiaki Hayashi, Kosuke Nishimura. Sustainable Network Resource Management System for Virtual Private Clouds // 2nd IEEE International Conference on Cloud Computing Technology and Science. – 2010.

Camera-ready was prepared in Kharkov National University of Radio Electronics Lenin Ave, 14, KNURE, Kharkov, 61166, Ukraine

> Approved for publication: 11.09.2013. Format 60×841/8. Relative printer's sheets: 52. Circulation: 200 copies. Published by SPD FL Stepanov V.V. Ukraine, 61168, Kharkov, Ak. Pavlova st., 311

Матеріали симпозіуму «Схід-Захід Проектування та Діагностування – 2013» Макет підготовлено у Харківському національному університеті радіоелектроніки Редактори: Володимир Хаханов, Світлана Чумаченко, Євгенія Литвинова Пр. Леніна, 14, ХНУРЕ, Харків, 61166, Україна

> Підписано до публікації: 11.09.2013. Формат 60×84¹/₈. Умов. друк. Арк. 52. Тираж: 200 прим. Видано: СПД ФЛ Степанов В.В. Вул. Ак. Павлова, 311, Харків, 61168, Україна